## MATERIALS AND COLORS

#### **STEPS**

- In birch plywood, thickness 29 mm
- Excellent stability and high mechanical strength
- Non-toxic water-based coating: 3 layers of paint

#### HANDRAIL

• In plastic material in the same color as the structure

Wood colors (steps)

Natural



#### **STRUCTURE**

- Steel modular elements
- Powder coated with matt scratch proof finish

#### **RAILING**

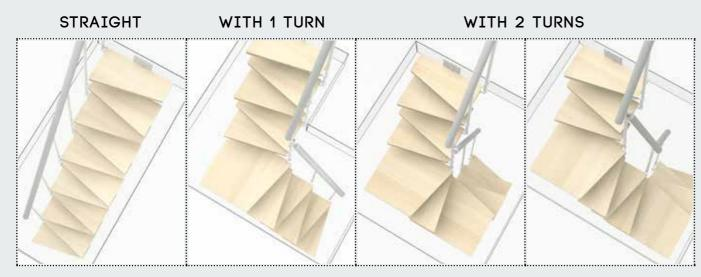
Painted steel vertical rails matching the color of the structure

Steel colors (structure and railing)

White

Silver grey

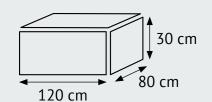
### CONFIGURATIONS



STAGGERED AND SHAPED STEPS: reduce the space occupied by the staircase without sacrificing comfort.

## **PACKAGE**

1 box



The measures of the box may vary

# 1 complete staircase with 11 steps

Structure, steps, railing (internal side), handrail

Choose between:

Straight staircase: 11 straight steps

Staircase with 1 turn: 10 straight steps + 1 landing Staircase with 2 turns: 9 straight steps + 2 landings

# MEASUREMENTS valid for all the configurations

• Obtain different heights between floors with the same number of steps.

The SYSTEM FOR ADJUSTING THE HEIGHT BETWEEN

Obtain the height between the floors as required with more or fewer steps (this means you can find the best compromise between the step height and the space

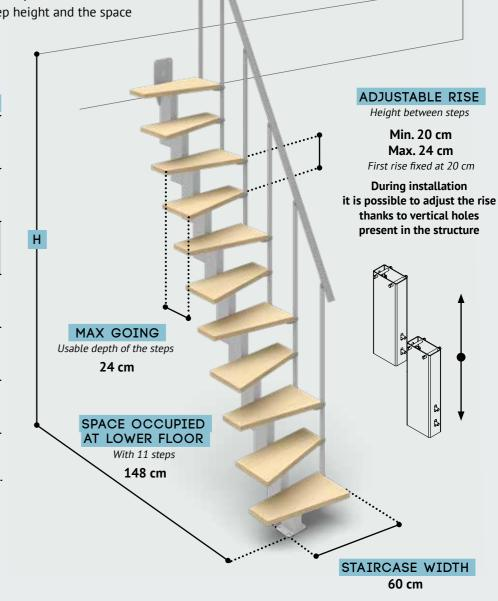
occupied by the staircase).

**THE STEPS** (RISE) allows you to:

| NUMBER<br>OF STEPS           | HEIGHT<br>BETWEEN<br>FLOORS (H) |
|------------------------------|---------------------------------|
| 9 steps                      | Min. 200 cm                     |
| 1 box                        | Max. 236 cm                     |
| <b>10 steps</b>              | Min. 220 cm                     |
| 1 box                        | Max. 260 cm                     |
| <b>11 steps</b> <i>1 box</i> | Min. 240 cm<br>Max. 284 cm      |
| 12 steps                     | Min. 260 cm                     |
| 1 box+1 extra step           | Max. 308 cm                     |
| 13 steps                     | Min. 280 cm                     |
| 1 box+2 extra steps          | Max. 332 cm                     |
| <b>14 steps</b>              | Min. 300 cm                     |
| 1 box+3 extra steps          | Max. 356 cm                     |
|                              |                                 |

Add more steps to reach greater heights.

- H = Finished floor to finished floor height.
- · Top step fixed one rise below finished upper floor.
- Ceiling opening width: staircase width + 5 cm.



### DIRECTION OF ASCENT

Clockwise Counter clockwise



# TURN POSITION

Middle **Bottom** 



Extra step

and railing).

(with structure

# (100 cm). (External side).

Railing

for 11 steps

**ACCESSORIES** 

Balustrade for

upper floor

# Safety bars under step.